GWALIOR GLORY SCHOOL SUMMER HOLIDAY HOMEWORK

ENGLISH (2025-26)

Name : ______ Sec. : ____ Roll No. : _____ Date : _____

Q1. <u>Reading Comprehension</u>: <u>The Red Dress</u>

Priya's mother got her a new dress for her birthday. The dress was red in colour. It also had flowers at the bottom. These flowers were blue, green and white. Priya said to her mother, "This is the best birthday surprise ever, thank you so much!"Her mother said, "I'm very glad you liked the gift."

Priya loved this dress and wore it for her party. She looked beautiful. All her friends asked about her dress. Priya was very happy.

The next day, when she was looking outside her window she saw something which made her very sad. She saw a young girl, around her age, who was cleaning bowls and helping her mother make dinner. Priya would see this girl from her window every day.

One day, she decided to take her red dress and gave it to the girl. The girl had tears of joy and said, "Thank you so much, this is the best surprise ever!" this reminded Priya of what she had said to her mother on her birthday.

When she reached home, she told her mother the story. She said "I'm sorry that I had to give away your gift mom". Her mother gave her a big hug and said, "I'm very proud of you Priya." She also told Priya that this act was the best return gift the could have ever got. This made Priya feel good about herself again.

Answer the following questions:

- 1) What colours were the flowers on the dress?
- 2) What did Priya see from her window?

3) What did Priya do?

4) What did Priya's mother do?

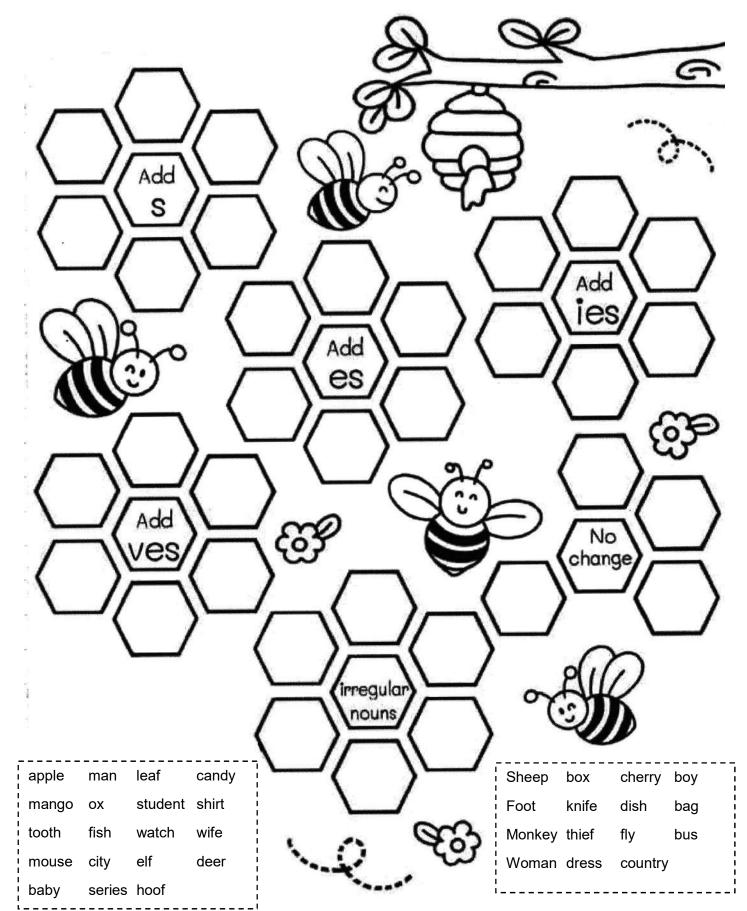
Class : III

Q2. FIND A WORD!

	item in a home	verb	a food	feeling	an animal
example T	table	tap	taco	tired	turtle
F					
E					
Α					
S					
T					

Q3. Singular and plural nouns.


Direction write the plural of the words given in the boxes according to the rules.



Q4. Look carefully at these two pictures.


Spot any five differences. Describe the differences in proper sentences using \underline{a} *.* and <u>the</u> correctly. [Colour the picture too!]

Eg.: The sun is missing in picture 2.



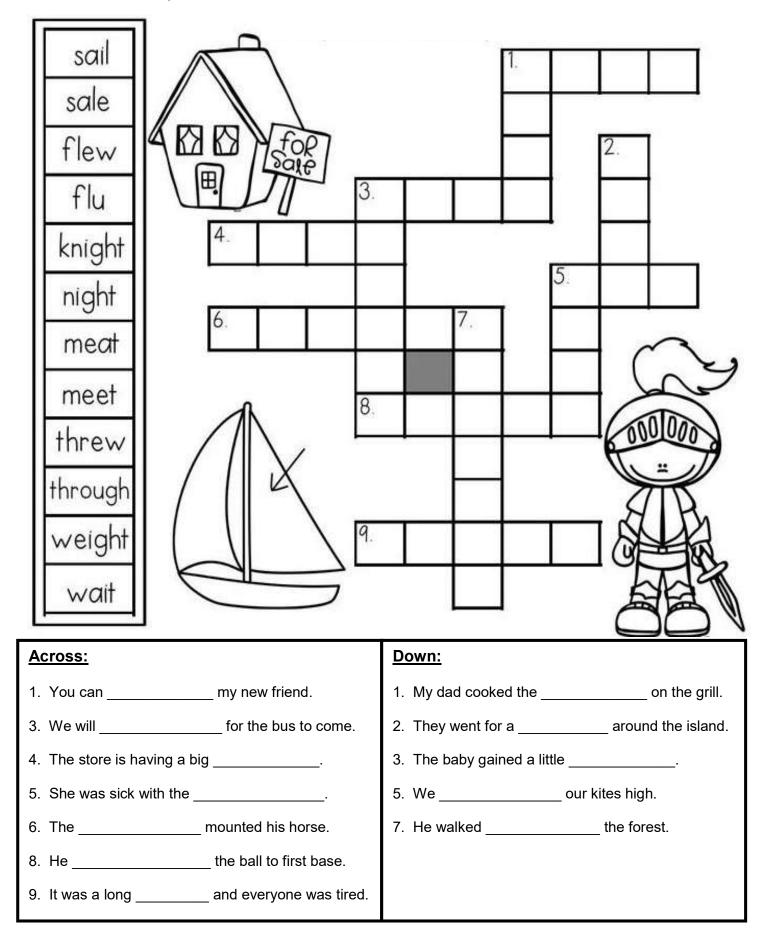
Q5. Antonyms or Synonyms

Read the words on the presents. If they are synonyms, colour the presents red. If they are antonyms, colour the presents blue.



Q6. Homophones: Crossword puzzle

Directions: Read the clues and use the word bank to complete the crossword puzzle.



Q7. Word Sudoku

PET WORDS: The words or names that are used in the puzzle.

dog kitten	kitten	rabbit				cat			
hamster	ferret		bunny		puppy	gerbil			
	puppy					rabbit		cat	ferret
puppy bunny		ferret		gerbil			ki	tten	puppy
gerbil		bunny			rabbit		fe	erret	gerbil
cat		puppy		kitten			ra	abbit	bunny
rabbit			dog	rabbit	gerbil	puppy			
ferret	bunny		puppy	cat					kitten
	rabbit		ferret		dog				cat

Q7. <u>Word Sudoku</u>

PET WORDS: The words or names that are used in the puzzle.

dog	kitten	rabbit				cat		
kitten hamster	ferret		bunny		puppy	gerbil		
	puppy					rabbit	cat	ferret
puppy bunny		ferret		gerbil			kitten	puppy
gerbil		bunny			rabbit		ferret	gerbil
cat		puppy		kitten			rabbit	bunny
rabbit			dog	rabbit	gerbil	puppy		
ferret	bunny		puppy	cat				kitten
	rabbit		ferret		dog			cat

Q8. Let's Spell!

Some letters are missing in each word. Write <u>– ee</u> or <u>– ea</u> in each word.


 1) tr _____ s
 5) sl _____ p

 2) pl _____ se
 6) b _____ p

 3) t _____ se
 7) f _____ t

 4) t _____ ch
 8) tr _____ t

Now add more words with **ee** and **ea** and write them in the correct boxes.



Q8. <u>Let's Spell!</u>

Some letters are missing in each word. Write <u>– ee</u> or <u>– ea</u> in each word.

- 1) tr _____ s
 5) sl _____ p

 2) pl _____ se
 6) b _____ p

 3) t _____ se
 7) f _____ t
- 4) t _____ c h 8) tr _____ t

Now add more words with **ee** and **ea** and write them in the correct boxes.


ee	ea

Clas	s : II		IOR GLORY R HOLIDAY HO HINDI (2025-2	DMEWORK	
					Date :
NOT	• • •) प्रतिदिन एक पेज सुलेर			
()) व्याकरण पुस्तक में से 1 			
(1)		संरक्षण से संबंधित एक ाँच उपाय अपने शब्दों में	-	ज पज पर) बनाइप	१ एव जल क सरक्षण
(2)	_	ाय उपाय जपन राष्या न ाका को पूरा करिए।	ालाखर् ।		
(4)	VIIIX	राज्य	भाषा		लिपि
	क)	पंजाब			
	<i>,</i> ख)	ओडिशा			
	, ग)	महाराष्ट्र			
(3)	दिन,	महीने और साल (वर्ष) ह	द्वारा खाली स्थान	भरो।	
				ने में मनाया जाता	हे
	,	र साल के तीसरे महीने व	ज नाम	है।	
	, ग)	मेरा जन्मदिवस			<u> </u>
	<i>,</i> घ)	रविवार का दूसरा नाम		है।	
	<u>ड</u>)	''श'' से शुरू होने वाले		और	हैं।
(4)		्र भ्रो तो जानेः—			
	क)	सप्ताह के आखिरी दिन	का नाम –		
	, ख)	पर्यावरण दिवस कब मन			
	, ग)				
(5)	,	न लय वाले शब्दों का मि	_		
(0)	VI II	(क)	(ख)		
	1)	पीछे	सँवारे		
	2) 2)	पसारे	नीचे प्रतका		
	3) 4)	पाओ झटका	मटका पतीले		
	4) 5)	रसीले	जाओ		
	,				


(6) दिए गए स्थान पर विलोम शब्द लिखिए:--



(7) वर्णों को उलटकर लिखिए और नए शब्द बनाइए:--



(8) दिए गए चित्रों के माध्यम से बंदर और मगरमच्छ की वार्तालाप को लिखिए:--



(9)	बॉक्स में दिए शब्दों की मदद से कहानी पूरी कीजिए— 								
	शिकारी,	कबूतर, काटा, उड़ गय	पेड़,	सुनाई,	डूब,				पर बैठ गई, चूक गया,
	एक में एक नदी के						पर एक		
	बैठा था। तभी उसे चीखने की आवाज़						d	ते। कबू	तर ने देखा
			[—] में एक	चींटी		र	ही थी। व	ञ्बूतर ने	झट से पेड़
	से एक -		त	ोड़ा और न	नदी में	डूबती			के पास फेंक
	दिया। र्च	ोंटी उस -		I	तब क	बूतर ने उ	स पत्ते व	जे	
	से पकड़कर बाहर निकाला। इस तरह उसने चींटी की । व्						। कुछ दिनों		
	बाद चींर्ट	ो ने देखा–	एक पेड़	पर वही व	न्बूतर बै	ाठा डर के	मारे काँप	। रहा थ	।। थोड़ी दूर
	पर एक			बंदूक त	ताने खर	ड़ा था। ची	ंटी जल्दी	से शिव	नारी के पास

गई। उसके _____। शिकारी

का निशाना ______ । कबूतर झट से _____ । कबूतर न

चींटी को _____ कहा। इस तरह चींटी और कबूतर दोनों में

I

Class : III

GWALIOR GLORY SCHOOL

SUMMER HOLIDAY HOMEWORK

MATHEMATICS (2025-26)


Name :	Sec. :	Roll No. :	Date :

- 1) Replace one of the digits of 5648 by 9 such that the number increases by 300.
- 2) Write any 4-digit number of your choice, form another number by reversing the digits. Add the two numbers. Then subtract the smaller number from the bigger number.

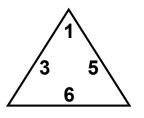
Add Subtract

- 3) A number multiplied by itself gives 10000. What is the number? _____
- 4) (a) Solve the following:-

3 4 5	6	7	8
-------	---	---	---

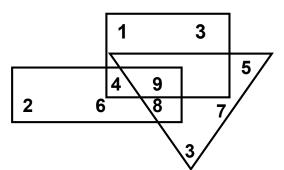


C)



- a) It is in both the rectangle and the circle.
- b) It is not in the triangle.
- It is greater than 5.

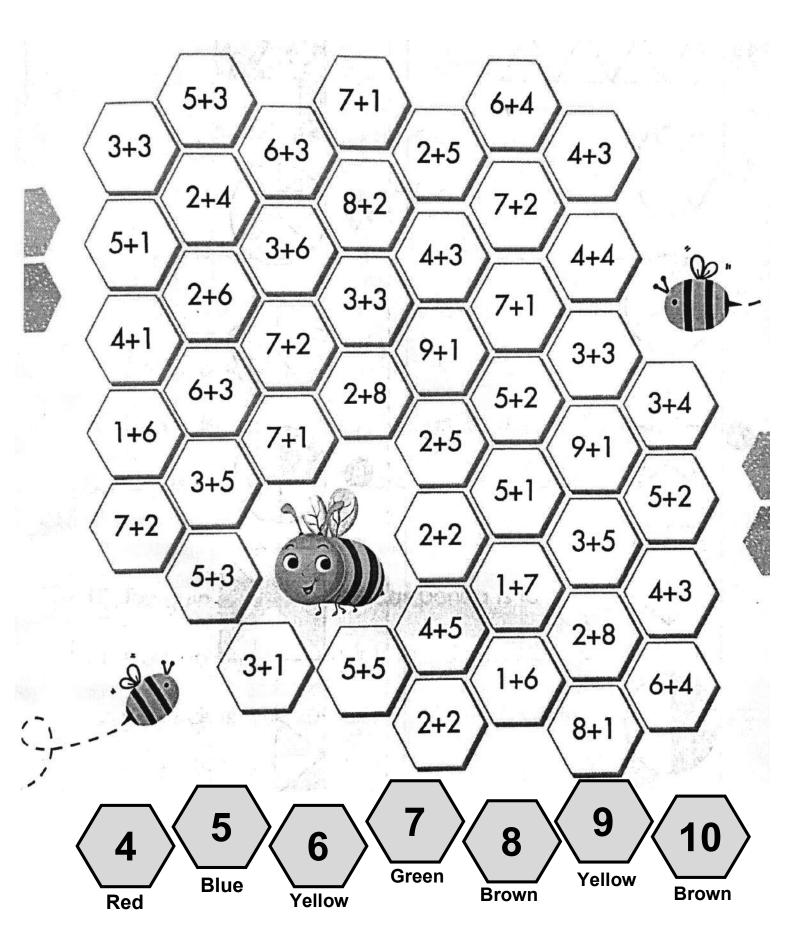
4) (b) What number is it?



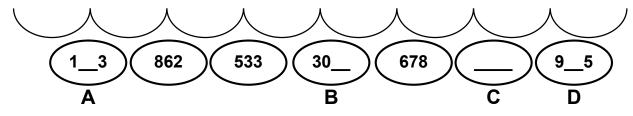
- It is in the triangle. It is not an even number.
- It is in the rectangle and square.
- What number is it? ______

5) Number Hive:-

Add up the numbers and colour the shapes as per the colour scheme given below.

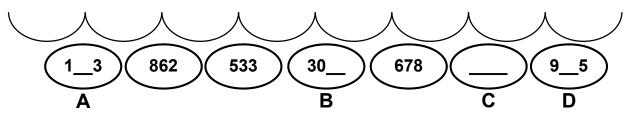


- 6) Use the hints to fill in the missing digits in the three digit numbers. Then answer the given questions. <u>HINTS</u>:-
 - 1) In (A), the face value of the missing digit is 4.
 - 2) In (B) the missing digit is 1 more than the digit in the tens place.
 - 3) In (C) the place value of the digit in the tens place is 70 and all digits are the same.
 - 4) In (D) the missing digit is the biggest one digit number.



Answer the following after filling the missing digits.

- a) Write the greatest and the smallest number
- b) Arrange all the numbers in increasing order.
- 6) Use the hints to fill in the missing digits in the three digit numbers. Then answer the given questions. <u>HINTS</u>:-
 - 1) In (A), the face value of the missing digit is 4.
 - 2) In (B) the missing digit is 1 more than the digit in the tens place.
 - 3) In (C) the place value of the digit in the tens place is 70 and all digits are the same.
 - 4) In (D) the missing digit is the biggest one digit number.



Answer the following after filling the missing digits.

- a) Write the greatest and the smallest number
- b) Arrange all the numbers in increasing order.

7) Solve and search in the given box:-

✓ 10 x 5 = □ 8 x 5 =	50
	_
5 x 3 =	
2 x 5 =	
_4 x 5 =	
□ 5 x 11 =	
_ 7 x 5 =	
5 x 5 =	
6 x 5 =	
5 x 9 =	
1 x 5 =	
12 x 5 =	

✓ 10 x 5 = 50

8 x 5 =

🗌 5 x 3 =

2 x 5 =

4 x 5 =

□ 7 x 5 =

5 x 5 =

6 x 5 =

□ 5 x 9 =

] 1 x 5 =

🗌 12 x 5 =

] 5 x 11 =

2	3	6	3	3	9	10 ×	9
10	12	5	60	12	1	5	15
20	0	14	2	3	10	50	8
9	7	5	35	6	8	7	1
1	7	8	4	8	5	4	5
4	39	0	22	8	40	8	3
2	5	10	24	33	6	5	15
3	9	2	2	5	0	5	8
5	2	4	5	20	6	5	2
11	0	8	2	8	9	25	0
55	5	4	1	6	5	30	1
5	9	45	0	4	0	3	5
4	3	1	8	7	12	7	5

7) Solve and search in the given box:-

2	3	6	3	3	9	10	9	
10	12	5	60	12	1	× 5	15	
20	0	14	2	3	10	50	8	
9	7	5	35	6	8	7	1	
1	7	8	4	8	5	4	5	
4	39	0	22	8	40	8	3	
2	5	10	24	33	6	5	15	
3	9	2	2	5	0	5	8	
5	2	4	5	20	6	5	2	
11	0	8	2	8	9	25	0	
55	5	4	1	6	5	30	1	
5	9	45	0	4	0	3	5	
4	3	1	8	7	12	7	5	

GWALIOR GLORY SCHOOL

SUMMER HOLIDAY HOMEWORK

EVS (2025-26)

Name : ______ Sec. : ____ Roll No. : _____ Date : _____

INSTRUCTIONS:

- \star Do any one project.
- ★ Submit your project by 15th July'25
- ★ Be creative and do it yourself.
- 1) PROJECT [Art Integrated Activity]
- A) My bird's nest

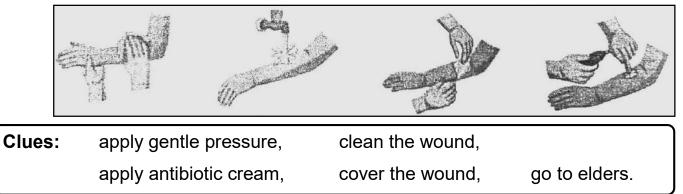
Make a nest of any bird of your choice using natural things like twigs, cotton etc. and present it beautifully.


- B) My clay animals
 - Visit a potter's shop and get some clay.
 - Mix it with water and make 4 different animals out of it [one each according to their eating habits]. Eg. tiger – carnivore, cow- herbivore etc.
 - Dry your animals under the sun for some time. Ask an adult to check when they are completely dry.
 - Paint your clay animals carefully. [Do not break them]
 - Present them in a creative manner.
- 2) <u>Experiential Learning Activity</u>
 - A) Make a weather report of your city from the newspaper for a week. Note the changes in weather everyday. Write your observations below:-

Day / Date		Max Temperature	Min. Temperature	Cloudy / Sunny / Windy / Rainy
Monday				

Class : III

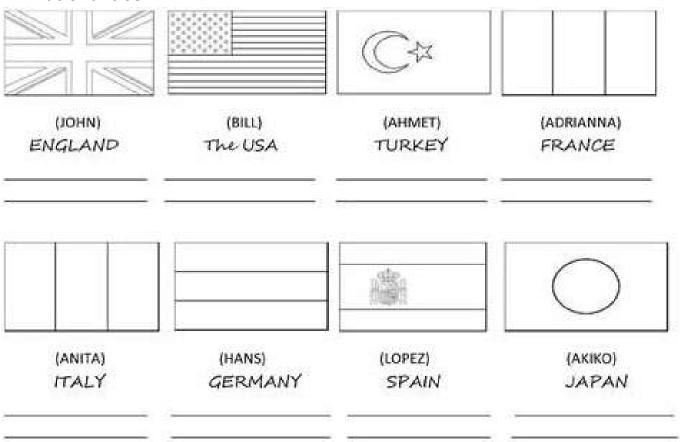
B) Imagine that you are playing with your friends and one of you gets hurt. Write down the steps you would take to provide first aid. You can use the clues given.



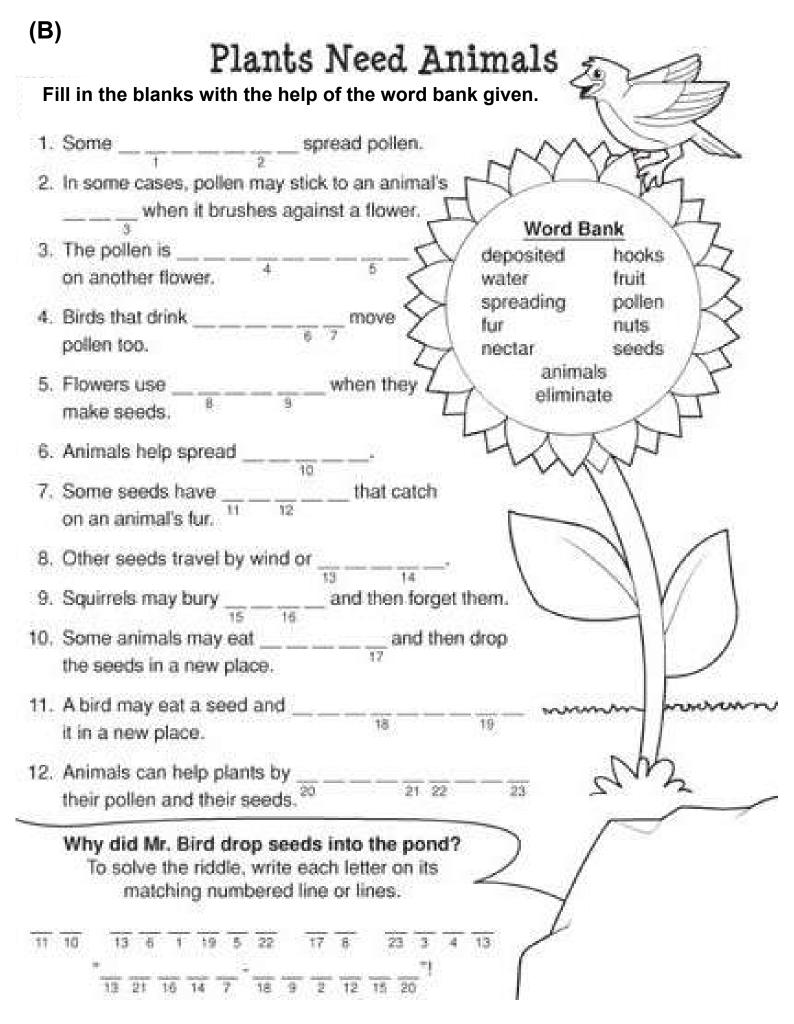


3) <u>CAPACITY BUILDING ACTIVITY</u>

A) Colour the flags of the countries given. Write their capital cities and nationalities.



Z	2 ⁴ 4 4			
	(LEE) CHINA	(YANNIS) GREECE	(ANASTASIA) RUSSIA	(NABIEL) AUSTRALIA
1)	Where is Yann	is From?		
2)	Where is Anas	tasia from?		
3)	What is the ca	pital city of China?		
4)	What is the ca	oital city of Germany?		
5)	What nationali	ty is Adrianna?		
6)	What nationali	ty is Ahmet?		
7)	Where is Nabie	el from?		
8)	Where is Hans	From?		
9)	ls Tokyo the ca	apital city of Japan?		
10)	Is London the	capital city of the USA?		
11)	Is Lee from Ital	ly?		
12)	Is Anita French	ו?		



•) Do pg 14 and 15 in EVS book, "Our Wondrous world".

Class : III

GWALIOR GLORY SCHOOL

SUMMER HOLIDAY HOMEWORK

GK (2025-26)

Name	:			Sec. :	Roll No. :	Date :	
1)	Name	e the ir	nvent	tors of the follow	ing:-		
	a)	Steam	engin	ne			
	b)	Radio a	and w	<i>v</i> ireless communica	tion		
	c)	Electric	bulb				
	d)						
	e)						
	g)	Cinema	a				
	h)						
	i)						
	j)						
2)	- /					le is given below:-	
<u>~</u>)	PIN			Postal Index Numb	-	e is given below	
	UPI	_	_				
	ASAP) _	_				-
	ΡΤΟ	_	_				_
	LPG	_	_				_
	ATM						-
		-	-				_
	OTP	-	_				-
	AM / F	- M	-				_
	AC	-	-				_
	DIY	-	-				_

3) Know my city:

	Name	e of the city you live in.		:
	Which Indian state it belong to?			:
	Nickr	name of the city.		:
	Famo	ous food of your city.	:	
	Name	e of the airport.		:
	Name	e of the famous stadium.		:
	Name	e the legendary musician of your	city.	:
				:
	Famo	ous dam of the city.		:
	Herita	age buildings or sites of the city:		
	1.			2
	3.			4
4)	Nam	e them:-		
	a)	A flower that rotate its face with	the s	un
	b)	An edible flower		
	c)			
	d)	An animal which cannot jump		
	e)	A bird that can fly backwards		
	f)	One animal that hibernates [sle	ep fo	r months]
	g)	An insect that hear with their leg	js	
	h)			
	i)			
	j)			
5)	On a	n A/4 sized white paper draw	v and	I colour these "Product Safety I-cons":-
	a)	Fragile / Breakable	o)	Reduce / Reuse / Recycle
	c)	Non edible	d)	Vegan food
	e)	Vegetarian	F)	Non Vegetarian
	g)	Highly Flammable		

Class	s : III	SUMMER HOL	DAY HOMEW	ORK	
		COMPU	TER (2025-26)		
Name	:	Sec. :	Roll No. :	Date :	
♦	Using Microsoft	Word applicatio	n prepare a scr	ap book of atleas	st 5-8 sheets

GINALIAR GLARU SCHAAL

on below mentioned topic with different fonts:- [ANY ONE]

- Me and My Family (a)
- Different types of Berries. (b)
- Type of keys on the keyboard and their use. (C)
- Any 5 smart gadgets such as:-(d) Smart Door Bell, Camera, Smart Watch, Smart T.V., Smart Fan, Alexa etc. \rightarrow Their defination and use.
- Dear Students,

As we have learned in previous class, that typing on keyboard must be practiced using both the hands. So, observe the keys on the given picture and colour the keys with the colour code mentioned on respective fingers of left and Right Hand.

GWALIOR GLORY SCHOOL

Class : III

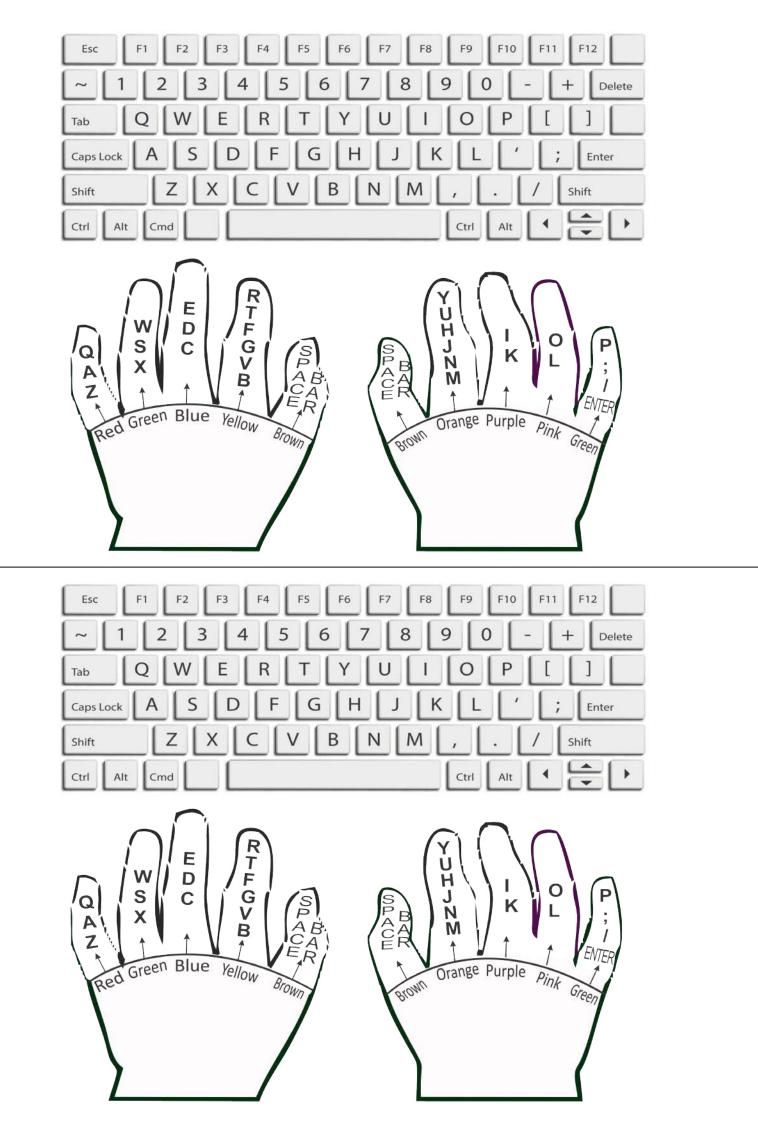
SUMMER HOLIDAY HOMEWORK **COMPUTER (2025-26)**

Name :

___ Sec. :____ Roll No. : _____ Date : ____

- Using Microsoft Word application prepare a scrap book of atleast 5-8 sheets on below mentioned topic with different fonts:- [ANY ONE]
 - Me and My Family (a)
 - Different types of Berries. (b)
 - (C) Type of keys on the keyboard and their use.
 - (d) Any 5 smart gadgets such as:-Smart Door Bell, Camera, Smart Watch, Smart T.V., Smart Fan, Alexa etc. \rightarrow Their defination and use.
- Dear Students,

As we have learned in previous class, that typing on keyboard must be practiced using both the hands. So, observe the keys on the given picture and colour the keys with the colour code mentioned on respective fingers of left and Right Hand.



GWALIOR GLORY SCHOOL

SUMMER HOLIDAY HOMEWORK (2025-26) Art & Craft

Name : ______ Date : _____ Sec. : ____ Roll No. : _____ Date : _____

DRAWING

Class : III

WORKSHEET-1: Draw using by following direction in each box:-1)

Example Given Below:-


Lines like ocean waves	Lines like rain	Line like clouds

Lines thin as thread	Lines round like buttons	Line jagged as rocks

Lines liike fuzzy sweater	Lines like grass
	Lines liike fuzzy sweater

2) **WORKSHEET-2**: Symmetry art drawing.

Example:-



3) WORKSHEET-3:


Make hand and decorate it with beautiful print.

Example Given Below:-



4) Draw a scenery of your choice and use lines and pattern to complete the drawing.

Example:



5) Complete the given picture with your own imagination. **Example:**

